# Photoelectrics Diffuse-reflective Type PH18CND..., DC





- Miniature sensor range
- Range: 1 m
- Sensitivity adjustment by potentiometer
- Modulated, red light 625 nm
- Supply voltage: 10 to 30 VDC
- Output: 100 mA, NPN or PNP, N.O & N.C.
- Degree of protection IP67, IP69K
- . LED indication for output, stability and power ON
- Protection: reverse polarity, short circuit and transients
- Cable, plug and pigtail versions
- Excellent EMC performance



#### **Product Description**

The PH18CND10... is part of a family of inexpensive general purpose diffuse reflective sensors in industrial standard 18 mm cylindrical and square ABS housing.

The sensors are useful in applications where high-accuracy detection as well as small size is required.

Compact housing and high power LED for excellent performance-size ratio.

The potentiometer used for adjustment of the sensitivity makes the sensors highly flexible. The output type is NPN or PNP and the output switching function is NO and NC.

# Ordering Key PH18CND

Ordering Rey	PH 18CND 10PAM 15A
Type—Housing style square—Housing size—Housing material—Housing type neutral—Detection principle—Sensing distance—Output type—Output configuration—Connection type—	
Sensitive adjustment ——	

#### **Type Selection**

Housing style	Range S <sub>n</sub>	Connection	Ordering no. NPN Make & break switching	Ordering no. PNP Make & break switching
M18 Square type	1 m	Cable	PH 18 CND 10 NASA	PH 18 CND 10 PASA
M18 Square type	1 m	Plug	PH 18 CND 10 NAM1SA	PH 18 CND 10 PAM1SA
M18 Square type	1 m	Pigtail M12	PH 18 CND 10 NAT1SA	PH 18 CND 10 PAT1SA

#### **Specifications** according to EN60947-5-2

Rated operating distance $(S_{\mbox{\tiny n}})$	Up to 1 m, reference target Kodak test card R27, white, 90% reflective, 200 x 200 mm
Blind zone	2 mm @ Sn max.
Sensitivity control Electrical adjustment Mecanical adjustment Adjustable distance	Adjustable by potentiometer 210° 240° 50-1000 mm
Temperature drift	≤ 0.2%/°C
Hysteresis (H) (differential travel)  Rated operational volt. (U <sub>B</sub> )	≤ 20% 10 to 30 VDC (ripple included)
Ripple (U <sub>rpp</sub> )	≤ 10%
Output current Continuous (I <sub>e</sub> ) Short-time (I)  No load supply current (I <sub>o</sub> )	≤ 100 mA ≤ 100 mA (max. load capacity 100 nF) ≤ 25 mA @ 24 VDC
Minimum operational current (I <sub>m</sub> )	0.5 mA
OFF-state current (I <sub>r</sub> )	≤ 100 µA

Voltage drop (U <sub>d</sub> )	≤ 2.0 VDC @ 100 mA		
Protection	Short-circuit, reverse polarity and transients		
Light source	InGaAIP, LED, 625 nm		
Light type	Red, modulated		
Sensing angle	± 2°		
Ambient light	30.000 lux Incandescent lamp		
Light spot Diameter	Ø 30 mm @ 0.5 m		
Operating frequency	500 Hz		
Response time OFF-ON (t <sub>ON</sub> ) ON-OFF (t <sub>OFF</sub> )	≤ 1.0 ms ≤ 1.0 ms		
Power ON delay (t <sub>v</sub> )	≤ 100 ms		
Output function Type Switching function	NPN or PNP NO and NC		
Indication Output ON Signal stability and power ON	LED, yellow LED, green		



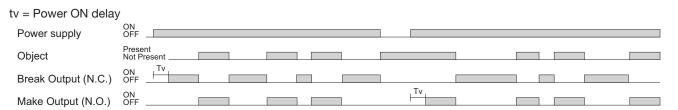
#### **Specifications (cont.)**

Environment Installation category Pollution degree	III (IEC 60664/60664A; 60947-1) 3 (IEC 60664/60664A;	Cable gland Trimmer shaft Locknuts Mounting bracket	POM, Black POM, Dark Grey PP, black PPA, black
Degree of protection	60947-1) IP 67, IP 69K*	Connection Cable	PVC, grey, 2 m
Ambient temperature Operating Storage	-25° to +60°C (-13° to +140°F) -40° to +70°C (-40° to +158°F)	Plug	$4 \times 0.25 \text{ mm}^2$ , $\emptyset = 4.5 \text{ mm}$ M12, 4-pin (CONB14NF-series)
Vibration	10 to 150 Hz, 1 mm/15 g (IEC 60068-2-6)	Pigtail	PUR, grey, 30 cm $4 \times 0.25 \text{ mm}^2$ , $\emptyset = 4.5 \text{ mm}$
Shock	30 g / 11ms, 3 pos, 3 neg per axis		M12, 4-pin (CONB14NF-series)
B	(IEC 60068-2-6, 60068-2-32)	Weight	With cable: 85 g With pigtail: 40 g
Rated insulation voltage	500 VAC (rms) IEC protection class III		With plug: 25 g
Housing material		CE-marking	Yes
Body Backpart Front material	ABS, grey PC-Transparent PMMA, red	Approvals	cULus (UL508) supply class 2


<sup>\*</sup> The IP69K test according to DIN 40050-9 for high-pressure, high-temperature wash-down applications. The sensor must not only be dust tight (IP6X), but also able to withstand high-pressure and steam cleaning. The sensor is exposed to high pressure water from a spray nozzle that is fed with 80°C water at 8'000–10'000 KPa (80–100bar) and a flow rate of 14–6L/min. The nozzle is held 100 –150 mm from the sensor at angles of 0°, 30°, 60° and 90° for 30s each. The test device sits on a turntable that rotates with a speed of 5 times per minute. The sensor must not suffer any damaging effects from the high pressure water in appearance and function.



#### **Operation Diagram**

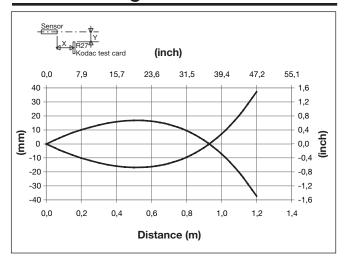


#### **Wiring Diagrams**

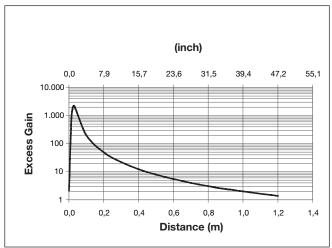




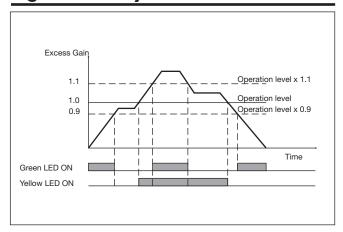
#### **Detection Diagram**



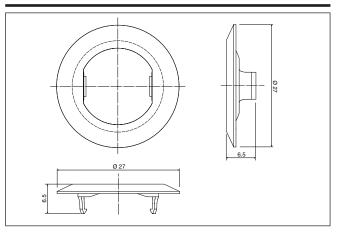
#### **Excess Gain**



## **Signal Stability Indication**



#### APH18-MB1

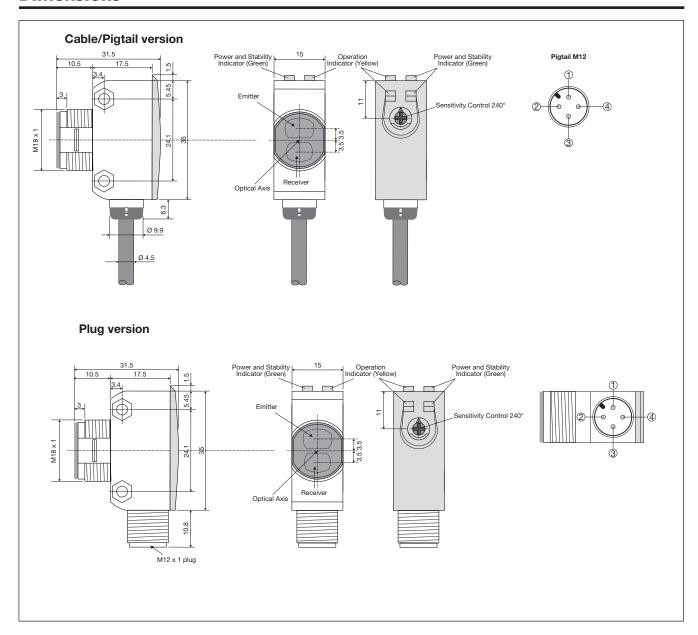


#### **Mounting Systems**

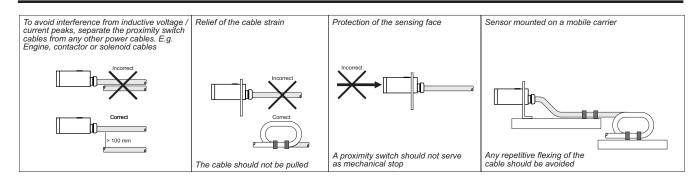




#### **Dimensions**



#### **Installation Hints**





### **Delivery Contents**

- Photoelectric switch: PH 18 CND...Installation instruction on plastic bag
- Screwdriver
- Mounting bracket APH18-MB11 M18 locknuts
- Packaging: Plastic bag

#### **Accessories**

• Connector type CONG1A.. / CONB14NF.. series