
Photoelectrics Retro-reflective, Relay Output Type PC50CNR10RP





- Range: 10 m
- Adjustable sensitivity
- Modulated, infrared light
- Supply voltage:
 - 12 to 240 VDC and 24 to 240 VAC, 50/60 Hz
- Output: Relay 3 A, 30 VDC, 240 VAC
- Make and break switching function
- LED-indication for output ON, signal stability and supply ON
- High EMC immunity







Product Description

The PC50CNR. is a general purpose retro-reflective sensor in a compact squared 17 x 50 x 50 mm reinforced PC/ABS-housing. It is useful in applications where basic sensors provide adequate

sensing performance. The long sensing range in addition to sensitivity adjustment gives a very flexible sensor. Light and dark operation is switch selectable.

Ordering Key

DCEOCNID I OD

Ordering Key	PC50CNR10RP				
Туре					
Housing style ———					
Housing size —					
Housing material ———					
Housing length ———					
Detection principle ———					
Sensing distance —					
Output type —					
Output configuration —					

Type Selection

Housing	Range	Ordering no.
W x H x D	(S _n)	Make and break switching
17 x 50 x 50 mm	10 m	PC 50 CNR 10 RP

Note: Reflectors to be ordered separately

Specifications

Rated operating distance (S_n)	Up to 10 m, with reflector type ER 4, ref. target				
Blind zone	Max. 10 cm				
Sensitivity	Adj. by single-turn pot.meter				
Temperature drift	≤ 0.5%/°C				
Hysteresis (H) Differencial travel	3-20%				
Rated operational volt. (U _B)	12-240 VDC 24-240 VAC, 50 to 60 Hz				
Rated operational power	≤ 2.0 VA (relay ON)				
Output Contact ratings Resistive loads AC 1 DC 1 Mechanical life (typical) Electrical life (typical)	3 A/230 VAC 3 A/30 VDC (> 10 mA/5 VDC) ≥ 15 x 10 ⁶ operations ≥ 1 x 10 ⁵ operations at 3 A/240 VAC				
Protection	Reverse polarity, transients				
Light source	GaAlAs, LED, 880 nm				
Light type	Infrared, modulated				
Sensing angle	± 2° at 1/2 range				
Ambient light	Max. 5'000 lux				
Operating frequency	20 Hz				

Response time					
OFF-ON (t _{on})	≤ 25 ms				
ON-OFF (t _{OFF})	≤ 25 ms				
Power ON delay (t _v)	≤ 300 ms				
Output function Light or dark operation switch selectable					
Indication function					
Output ON	LED, yellow				
Supply ON, signal stability	LED, green				
Environment					
Overvoltage category	II (IEC 60664/60664A; 60947-1)				
Pollution degree	3 (IEC 60664/60664A; 60947-1)				
Degree of protection	IP 67 (IEC 60529; 60947-1)				
Temperature					
Operating	-20° to +60°C (-4° to +140°F)				
Storage	-25° to +80°C (-13° to +176°F)				
Vibration	10 to 150 Hz, 0.5 mm/7.5 g (IEC 60068-2-6)				
Shock	2 x 1 m & 100 x 0.5 m (IEC 60068-2-32)				
Rated insulation voltage	250 VAC (rms)				
Housing material					
Body	PC/ABS, grey, reinforced				
Front glass	PC black				
Mounting bracket	Steel, galvanized				



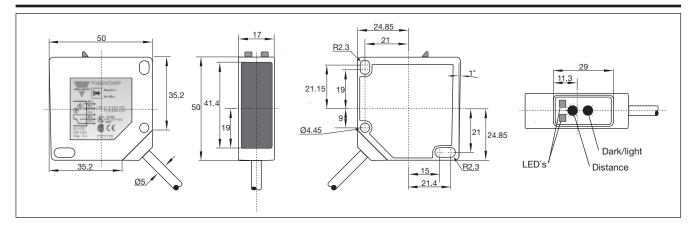
Specifications (cont.)

Connection		Approvals	UL, CSA
Cable	PVC, grey, 2 m, 5 x 0.34 mm ²	CE-marking	Yes
Weight	130 g	· ·	

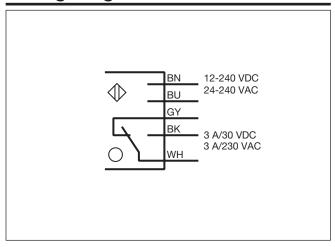
Operation Diagram

tv = Power ON delay Power supply					
Target present					
Object present					
Break (NC) Output ON	⊢tv –				
Make (NO) Output ON			⊢tv⊣		

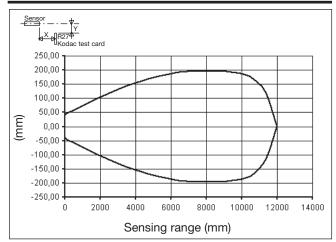
Dimensions



Wiring Diagram

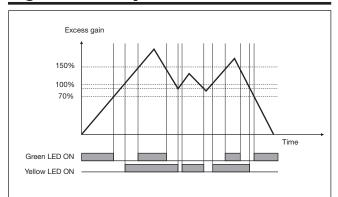


Detection Diagram

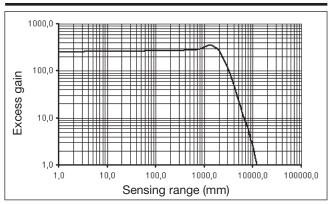




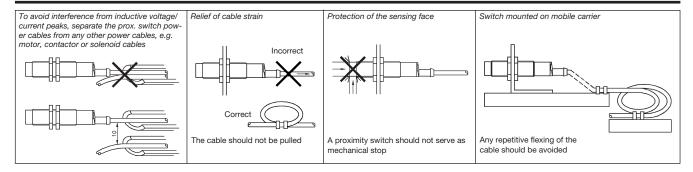
Signal Stability



Excess Gain

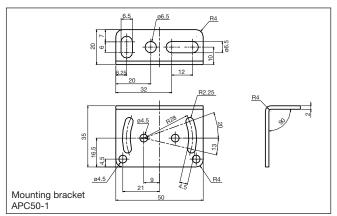


Installation Hints



Delivery Contents

- Photoelectric switch: PC50CNR..
- Installation instruction
- Mounting bracket APC50-1
- Packaging: Cardboard box



Accessories

- Reflectors:
- ER-series
- Screwdriver for adjustment:

77-001